

Confident Understood Inspired Kind Engaged Nurtured

Be Safe, Be Kind, Aim High

Scottish Week 1 - w/c 18th January


In the run up to Burns night we will be focusing on learning new things about being Scottish.

Literacy Reading	Literacy	Numeracy
<p><u>Lesson 1 - Revise all Set 1 and 2 sounds.</u></p> <p>Revise your RWI sounds.</p> <p>Mild = Set 1 (all the main phonic sounds likes,a,p,n etc)</p> <p>Spicy = set 2 (sounds such as oo, ai, igh etc).</p> <p>Hot= Or you know all of these sounds and can read. Read for 20 minutes a day.</p> <p>I have provided 2 sheets below to show what are set 1 and Set 2 sounds. You can check with your child which ones they think they know. They can Revise their sounds or they can try a new one.</p> <p>A typical lesson would include saying the letter sound, writing the letter/sound in the air, writing the letter on paper (correct formation of the letter) and writing some words beginning with that letter. Then reading some words with that letter in the word.</p>	<p><u>I am learning about new words in the Scottish Language</u></p> <p>Today we are going to focus on a few Scottish words that perhaps you didn't know already. Some of them are spelt differently from what we are used to.</p> <p>Look at this link in You Tube about Scots Language</p> <p>Scots Words.</p> <p>Then have a look at this sheet at the bottom of this grid with lots of adjectives in Scots. Or look it up on Google Classroom. You will need an adult to read the Scottish words to you. See, if you can guess what they mean? Then the adult will tell you what they mean. You don't need to do any more than this, as you will be using some of these Scottish words in your Writing lesson, The words are also at the bottom of this grid and are bigger, so you can read them. You will need to refer back to these Scottish words when you come to do your Writing Lesson today/tomorrow.</p> <p>If you want a challenge you could write 3 sentences into your jotter using as many of your newly learned</p>	<p><u>Mild - I am learning to add Number Bonds to 10</u> <u>Spicy and Hot - I am learning to add Number Bands to 20</u></p> <p>Only do One of the following Mild, Spicy, Hot tasks. Let your child choose which one they think they would like to do. PowerPoints for these are up on Google Classrooms as well as the worksheets shown here. The worksheets are also on Google Classroom and I will put them larger at the bottom of this grid if you wish to print out.</p>

[Type here]

You could revise up to 5 letters/sounds a day.

Set 1 Sounds



Set 2 sounds

Scottish words. Remember Capital letters, finger saves and full stops.

Writing

I am learning to write a Scottish poem

You may never have come across poetry before. A poem is a piece of short writing that breaks all the rules of writing. It's often fun and can be very creative.

You are going to write a 3-5 line poem today about a Dug - a dog! Here is an example of the kind of poem you should create and a template for you to follow when writing the poem. Make sure you have the following:

- A Capital letter at the start of each line
- Use Scots words to describe your dug
- A full stop at the end of your poem
- Write each word on the line
- Finger spaces between words.

You can take a look at my example as well, but do not copy. It's just to give you an idea of the kind of thing I'm looking for. When you are finished you can draw a picture of your dug to go with your poem.

Mild - Number Bonds to 10.


Number Bonds to 10 Worksheet

Find all the number bonds to 10 that are hidden within the grid.

- These are hidden vertically, horizontally and diagonally.
- There must be a plus sign between the two numbers for it to count.
- There are 11 calculations to find.

1	+	9	6	+	6	2	4
2	6	+	4	0	5	+	1
+	10	+	8	+	6	3	+
3	3	+	7	10	1	+	5
5	+	8	+	1	7	6	8
+	5	+	4	2	+	10	2
5	+	2	8	+	3	+	+
5	+	9	+	1	4	0	8

[Type here]




Ruth Miskin is the lady who trains all the Read Write Inc. She is offering free online videos during this Home Learning period. If you wish... There is a set lesson every morning on set 1 sounds. You can click the first link to check out the schedule. The second link provides you with her You Tube channel with a variety of sounds. You could pick the one relevant to your child's learning.

[Ruth Miskin daily 9.30 teaching Set 1 sounds](#)

[RWI Training Ruth Miskin](#)


If you know all these sounds (both set 1 And set 2) then choose a book either:

- online (Epic or Vooks- both are free for families for 30 days, and are great) . Epic provide a range of books/comics and also




Ma Dug

Ma dug is a wee fearty
He's broon and his coat is a saft as silk
Ma dug is is awfy brow
He's been oot fae a walk this driech day
And is now mingin and drookit!

 (Ctrl) ▾

Template, either use 3 lines or 5 line.



Ma Dug - 3 liner template

Ma dug is...
He's...
Ma dug is


Ma Dug - 5 liner template

Ma dug is...
He's...
Ma dug is
He's ...

I have also included this but larger at the bottom of this grid, if you want to print it out.

Star Number Bonds to 10

Write the missing number to make each star equal to 10.



The diagram shows a central star with the number 10 inside. Surrounding it are ten smaller stars, each with a number bond. The number bonds are: 6 + □, 8 + □, 2 + □, 9 + □, 3 + □, 0 + □, 4 + □, 7 + □, 1 + □, and 5 + □. The stars are arranged in a circular pattern around the central star.

[Type here]

books that read the words to your child. If you were to choose one to challenge your child's reading then Epic is probably the better choice.

- or read a book at home and read for 20 -30 minutes every day.

Lesson 2

Mild/Spicy = I am learning to use my knowledge of sounds to read words I am unfamiliar with

Hot = I am learning to read for understanding and comprehension

Here there are 2 sheets to do with Scottish Wildlife. You only need to do one activity not both. Choose the activity that matches your reading ability. Set 1 sounds children might need some support to do the mild/spicy task. The worksheets are also on Google Classroom and I will put them larger at the bottom of this grid if you wish to print out.

Mild/Spicy - Read the words and write the word in the box next to the animal OR you can draw the animal in your jotter and write the word next to it,

Spicy - Number Bonds to 20

Number Bond Sticks

Can you complete these number sentences using number bonds to 20?
The first one has been done for you.



$$19 + 1 = 20$$

$$\square + \square = 20$$



$$\square + \square = 20$$

$$\square + \square = 20$$



$$\square + \square = 20$$

$$\square + \square = 20$$



$$\square + \square = 20$$

$$\square + \square = 20$$

[Type here]

Cut out the words and match them to the pictures.



twinkl

visit twinkl.com



wildcat

red deer

red squirrel

puffin

hedgehog

seal

Hot - Read the passage below and answer the questions into your jotter.

Hot - Number Bonds to 20

Pirate Number Bonds to 20

Can you find the missing numbers on the pirates' coins?

$$16 + 4 = \text{coin}$$

$$\text{coin} + 18 = 20$$

$$20 = \text{coin} + 7$$

$$20 = 17 + \text{coin}$$

$$1 + \text{coin} = 20$$



$$20 - 10 = \text{coin}$$

$$\text{coin} - 11 = 9$$

$$20 - \text{coin} = 8$$

$$20 - 6 = \text{coin}$$

$$20 - \text{coin} = 5$$



[Type here]



I am learning to take a Sumdog Challenge

You have been set up to try a Sumdog Challenge. Go to the sumdog website and login with your username and password.

<https://www.sumdog.com/sc/>

The challenge will last from 18.1.21 from 9am until 12.00pm on 22.1.21

You can gain points and coins the better you do, so take care in your answers! If you are finding it too easy let me know! Do 20 minutes daily.

There is also a Midlothian Sumdog competition this week, Starting Friday 15th Jan, which you can also do. This goes on for a week and finished on Thursday 21st at 8pm. You have to get the answers correct to gain points, so don't rush your answers. Once you have completed all their questions that will be your entry. Good Luck!




Maths

I am learning to add coins together to an amount

On the worksheets add the various coins together. Start with the largest coins then add the smaller ones. Choose the level which is good for you. Don't do them all.

Mild = Eg $1p + 2p + 2p + 1p + 2p =$
Add all the 2p's first which equals 6p then add the two 1ps, which comes to 8p.











































[Type here]

<div data-bbox="331 170 501 220"><h3>Questions</h3></div> <div data-bbox="577 170 703 181"><p>SCOTTISH WILDLIFE</p></div> <div data-bbox="120 225 562 368"><p>1. What is Scottish wildlife? Tick one.</p><div><input type="checkbox"/> animals found in the zoo in Scotland</div><div><input type="checkbox"/> pets and plants found in Scottish houses</div><div><input type="checkbox"/> animals and plants found in the wild in Scotland</div></div> <div data-bbox="120 411 544 483"><p>2. Name a type of bird found in the wild in Scotland.</p><div></div></div> <div data-bbox="120 536 548 659"><p>3. What is an endangered animal? Tick one answer.</p><div><input type="checkbox"/> a common animal</div><div><input type="checkbox"/> a fierce animal</div><div><input type="checkbox"/> an animal with only a small number still alive</div></div> <div data-bbox="120 700 712 810"><p>4. This sentence has been mixed up. Write it in the correct order.</p><p>species of wildlife. Scottish many are There different</p><div></div><div></div></div> <div data-bbox="120 858 604 938"><p>5. Have you seen any Scottish wildlife ? Colour one thumb.</p><div></div></div> <div data-bbox="120 957 624 979"><p>6. Draw a picture of a Scottish wild animal on the next sheet.</p></div>		<div data-bbox="1485 212 2130 355"><p>Spicy Eg $2p + 5p + 1p + 5p + 2p + 5p + 1p =$ Add all the 5ps first which equals 15p, then add the 2p's which then equals 19p then add the 1p's which equals 21p.</p></div> <div data-bbox="1485 399 2152 542"><p>Hot Eg $= 10p + 10p + 5p + 1p + 2p + 5p + 10p =$ Add all the 10p's first which is 30p, then add the 5p's which is 40p, then add the 2p which is 42p then add the 1p, which is 43p.</p></div> <div data-bbox="1485 585 1928 729"><p>There are 3 sheets: Mild - adding 1p and 2p coins Spicy - adding 1p,2p and 5p coins Hot - adding 1p, 2p,5p and 10p coins</p></div> <div data-bbox="1485 772 2134 842"><p>Choose the sheet that you think suits your ability to count up these coins</p></div> <div data-bbox="1485 885 2152 1177"><p>The 3 sheets to complete are in Google Classroom or on the next few pages. You can write the answers on the slides in Google Classroom as I have input text boxes for you, and Hand in or you can write the answers in your jotter and take a photo and send it to me. I have also put these worksheets larger at the bottom of this grid if you wish to print out. Here are the sheets</p></div>
--	--	---

[Type here]

Mild

















































Add all the coins together, trying counting all the 2p coins first then add the 1p coins afterwards. You can write the answers out on this sheet in the answer boxes or you can write the answers into your jotter.

1.	     	<input type="text"/>
2.	     	<input type="text"/>
3.	     	<input type="text"/>
4.	     	<input type="text"/>
5.	     	<input type="text"/>
6.	     	<input type="text"/>
7.	     	<input type="text"/>

















































































































































[Type here]

Spicy

Add all the coins together, trying counting all the largest coins first, such as all the 5p, then the 2p, then finally add the 1p coins. You can write the answers out on this sheet in the answer boxes or you can write the answers into your jotter.

1.	     	<input type="text"/>
2.	     	<input type="text"/>
3.	     	<input type="text"/>
4.	     	<input type="text"/>
5.	     	<input type="text"/>
6.	     	<input type="text"/>
7.	     	<input type="text"/>
8.	     	<input type="text"/>

[Type here]

		<p>Hot</p> <p>Add all the coins together, trying counting all the largest coins first, such as all the 10p, then the 5p, then the 2p, then finally add the 1p coins. You can write the answers out on this sheet in the answer boxes or you can write the answers into your jotter.</p> <table border="1"> <tbody> <tr> <td>1.</td><td></td><td><input type="text"/></td></tr> <tr> <td>2.</td><td></td><td><input type="text"/></td></tr> <tr> <td>3.</td><td></td><td><input type="text"/></td></tr> <tr> <td>4.</td><td></td><td><input type="text"/></td></tr> <tr> <td>5.</td><td></td><td><input type="text"/></td></tr> <tr> <td>6.</td><td></td><td><input type="text"/></td></tr> <tr> <td>7.</td><td></td><td><input type="text"/></td></tr> <tr> <td>8.</td><td></td><td><input type="text"/></td></tr> </tbody> </table>	1.	     	<input type="text"/>	2.	     	<input type="text"/>	3.	     	<input type="text"/>	4.	     	<input type="text"/>	5.	     	<input type="text"/>	6.	     	<input type="text"/>	7.	     	<input type="text"/>	8.	     	<input type="text"/>
1.	     	<input type="text"/>																								
2.	     	<input type="text"/>																								
3.	     	<input type="text"/>																								
4.	     	<input type="text"/>																								
5.	     	<input type="text"/>																								
6.	     	<input type="text"/>																								
7.	     	<input type="text"/>																								
8.	     	<input type="text"/>																								
<p>HWB</p> <p><u>Lesson 1</u></p> <p><u>I am learning to make a healthy Scottish desert</u></p> <p>As part of our Scottish week we will be looking at Scottish recipes and foods that are healthy for you to eat. Here is a recipe called Cranachan for you to try making at home. Obviously you will have to omit the whisky as you are too young, but the adults in your house might like to try it with it. Here is the link for a recipe for you to try. This recipe is also provided in Google Classroom.</p>	<p>Learning Across the Curriculum</p> <p><u>Lesson 1.</u></p> <p><u>I am learning to know where Scotland is on the UK Map</u></p> <p><u>I am learning to name the major cities in Scotland.</u></p> <p>This term we will be finding out about Scotland. This week we are learning where Scotland is in the UK and the names of some Scottish cities and where they are located on a map.</p> <p>How many Scottish cities can you name? Think about this and talk it over with a grown up.</p>	<p>Learning Across the Curriculum</p> <p><u>Lesson 3.</u></p> <p><u>I am learning about the different types of wildlife in Scotland.</u></p> <p>Today you are going to learn about the different types of Scottish Wildlife, then in your jotters you are going to draw a picture of the 7 different types of Wildlife then label them.</p>																								

[Type here]

Recipe for Cranachan



Cranachan

By [Good Food team](#)

★★★★★ 9 ratings [Rate](#) [9 comments](#)

[Magazine subscription - save 44% and get a cookbook of your choice](#)

⌚ Prep: 15 mins ⚙️ Easy ✓ Serves 4

Cook: 5 mins

Sweet summer raspberries folded into cream flavoured with honey, whisky and toasted oatmeal - what could be more delicious?

Ingredients

- 2 tbsp medium oatmeal
- 300g [fresh British raspberries](#)
- a little [caster sugar](#)
- 350ml [double cream](#) (we used Jersey double cream)
- 2 tbsp [heather honey](#)
- 2-3 tbsp [whisky](#), to taste

Method

STEP 1

To toast the oatmeal, spread it out on a baking sheet and grill until it smells rich and nutty. It will not darken quickly, so use your sense of smell to tell you when it is nutty enough. Cool the oatmeal.

STEP 2

Make a raspberry purée by crushing half the fruit and sieving. Sweeten this to taste with a little caster sugar. Whisk the double cream until just set, and stir in the honey and whisky, trying not to over-whip the cream. Taste the mix and add more of either if you feel the need.

STEP 3

Stir in the oatmeal and whisk lightly until the mixture is just firm. Alternate layers of the cream with the remaining whole raspberries and purée in 4 serving dishes. Allow to chill slightly before eating.

Lesson 2

I am learning to record the food I eat in order to think about more healthy eating choices.

On the grid below record the food that you eat this week. Think about the foods that you are eating and try to make healthy food choices. Are you eating your 5 fruit and vegetables a day? Are you eating

Firstly name the countries in the UK and label the worksheet. Colour Scotland in. You may need an adult to help you and show you which country is which.



Add the following labels to your map:

England	Wales	North Sea	Atlantic Ocean
Scotland	Northern Ireland	English Channel	

Then there is a PowerPoint on Google Classroom which shows you where the cities are and tells you about some famous landmarks. Have a look at it and then use the slide with the map on it to help you complete the worksheet below.

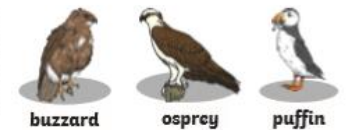
Scottish Wildlife

Animals and plants that live in the wild in Scotland are known as Scottish wildlife. They live independently of people. Wildlife can be found in lots of different places, including cities, towns, forests, mountains and beaches.



Isle of Coll beach

There are thousands of different species of wildlife in Scotland. Sea eagles, ospreys and buzzards are types of birds of prey found in Scotland. Puffins and terns are seabirds.




buzzard

osprey

puffin

Red deer, grey seals and otters are common mammals in Scotland, often seen in rural or coastal areas. Foxes and hedgehogs can be found in rural areas but are also seen in urban areas too.



red deer

fox

Unfortunately, some wildlife in Scotland is endangered, including wildcats and red squirrels. We can help to protect them by looking after their habitats.



wildcat

red squirrel

Lesson 4.

I am learning to create a picture in the same style as the Scottish Artist Steven Brown.

The Scottish artist Steven Brown creates images of a Highland cow in lots of different bright Rainbow colours. Today you are going to draw your own cow's head and colour it in with bright colours in a similar

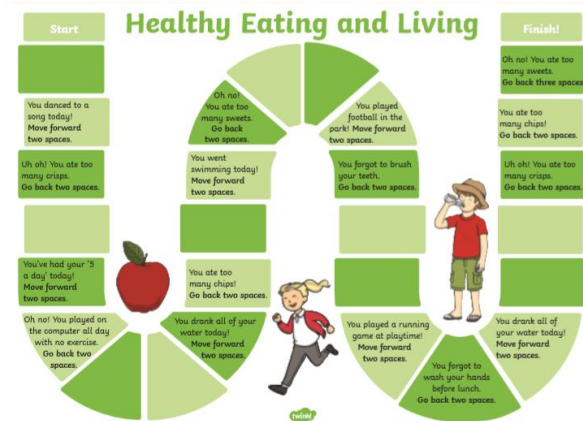
[Type here]

only 1-2 sweets/high fat stuff a week? After a few days you can have a go at playing the game.

There is also a word search in Google classrooms if you wish to do this as and extra challenge.

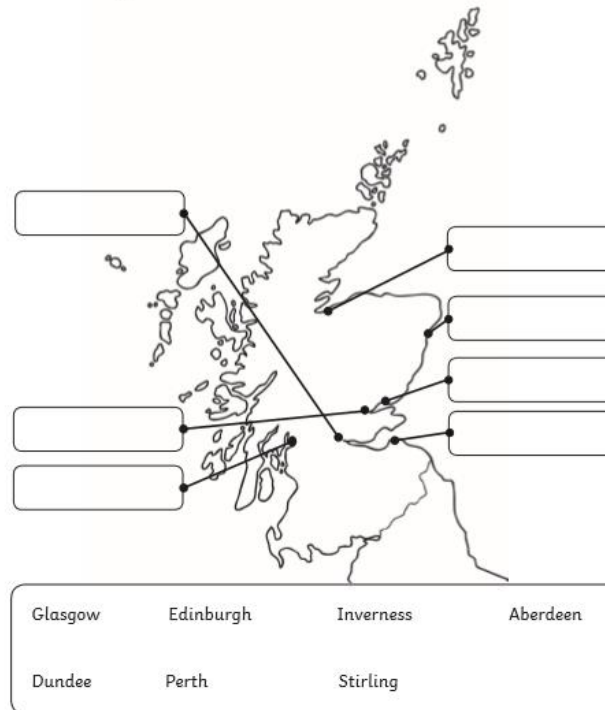
My Food Journal

	Monday	Tuesday	Wednesday	Thursday	Friday	Saturday	Sunday
Breakfast							
Lunch							
Dinner							
Snacks							
Drinks							



Map of Scottish Cities Labelling

Write each city in the correct box.



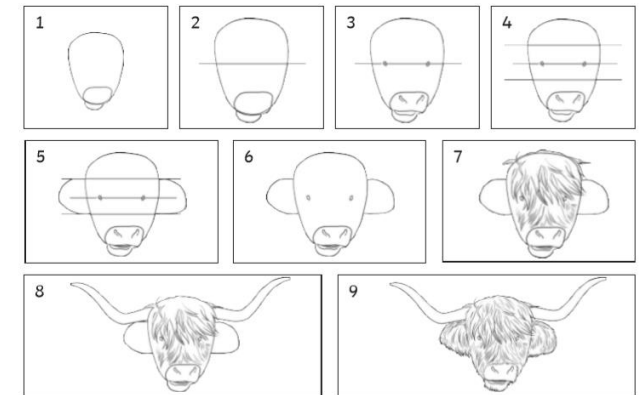
Lesson 2

I am learning to create my own Tartan


Look at the slide below which shows you lots of different tartans. A tartan is a piece of cloth with the same striped pattern repeated over and over again with lots of different coloured lines in different sizes of breadth. This looks like squares which are intersected by stripes and this is called a "sett". Tartan was worn in olden times in Scotland and was a symbol which showed which clan you

style to Steven Brown. It says in the PowerPoint to use oil pastels but you can just use pens or crayons or colouring pencils.

How to Draw a Highland Cow



Next, using one oil pastel at a time, you are going to draw a series of lines. The lines represent the highland cow's shaggy hair.



[Type here]

belonged to. So wearing the tartan kilt would link in with your surname and clan. This was everyday clothing in olden times in Scotland.

Here are some Tartan Examples

Tartan Examples



Now using 3-4 colours and perhaps a ruler, you create your own tartan and then colour it in.

It might help to draw it like this first as a grid, then colour it in.

Next, choose a neutral colour for the horns and nose.



Send me a picture of the final result. 😊

Tartan Grid idea

ⁱ D to

ⁱ D to

[Type here]

Scottish Language - Get someone to read these out to you./

Fearfy or feart - scared

Haiverin - chatty

Braw - brilliant

Lassie - girl

Broon - brown

Mair - more

Awfy - awfully

Wheest - quiet

Auld - old

Laddie - bou

Bairn - child

Greetin- crying

Bonnie - beautiful

Fankle - be in a mess

[Type here]

Bairn - child

Greetin - crying

Bonnie - beautiful

Fankle - be in a mess

Dreich - cold wet day

Could - cold

Drookit - Soaking

Crabbit - bad tempered

Hokit - ugly

Mingin - smelly

Glaikit - stupid

Peeliewally - pale

Soft - soft

Scunnered - fed up

Sleekit - sly

Two - two



Ma Dug - 3 liner template



Ma dug is...

He's...

Ma dug is

Ma Dug - 5 liner template

Ma dug is...

He's...

Ma dug is

He's

[Type here]

Cut out the words and match them to the pictures.



wildcat

red deer

red squirrel

puffin

Scottish Wildlife

Scottish wildlife means animals and plants that live in the wild in Scotland. Wildlife can be found in places like the countryside, towns, mountains and beaches.



There are many different kinds of Scottish wildlife. Sea eagles, ospreys and puffins are all wild birds found in Scotland.



Red deer, grey seals and hedgehogs are common mammals in Scotland.



Red squirrels and wildcats are endangered in Scotland. This means that their numbers are small in the wild and they are not seen very often.



Questions

Scottish Wildlife

1. What is Scottish wildlife? Tick one.
☐ animals found in the zoo in Scotland
☐ pets and plants found in Scottish houses
☐ animals and plants found in the wild in Scotland

2. Name a type of bird found in the wild in Scotland.

3. What is an endangered animal? Tick one answer.
☐ a common animal
☐ a fierce animal
☐ an animal with only a small number still alive

4. This sentence has been mixed up. Write it in the correct order.
species of wildlife. Scottish many are There different

5. Have you seen any Scottish wildlife ? Colour one thumb.



6. Draw a picture of a Scottish wild animal on the next sheet.

[Type here]

Number Bonds to 10 Worksheet


Find all the number bonds to 10 that are hidden within the grid.

- These are hidden vertically, horizontally and diagonally.
- There must be a plus sign between the two numbers for it to count.
- There are 11 calculations to find.

1	+	9	6	+	6	2	4
2	6	+	4	0	5	+	1
+	10	+	8	+	6	3	+
3	3	+	7	10	1	+	5
5	+	8	+	1	7	6	8
+	5	+	4	2	+	10	2
5	+	2	8	+	3	+	+
5	+	9	+	1	4	0	8

Star Number Bonds to 10

Write the missing number to make each star equal to 10.



[Type here]

Number Bond Sticks

Can you complete these number sentences using number bonds to 20?
The first one has been done for you.



$$19 + 1 = 20$$



$$\square + \square = 20$$



$$\square + \square = 20$$



$$\square + \square = 20$$



$$\square + \square = 20$$



$$\square + \square = 20$$



$$\square + \square = 20$$



$$\square + \square = 20$$

Pirate Number Bonds to 20

Can you find the missing numbers on the pirates' coins?

$$16 + 4 = \square$$

$$\square + 18 = 20$$

$$20 = \square + 7$$

$$20 = 17 + \square$$

$$1 + \square = 20$$



$$20 - 10 = \square$$

$$\square - 11 = 9$$

$$20 - \square = 8$$

$$20 - 6 = \square$$

$$20 - \square = 5$$



[Type here]

Add all the coins together, trying counting all the 2p coins first then add the 1p coins afterwards. You can write the answers out on this sheet in the answer boxes or you can write the answers into your jotter.

1.



2.



3.



4.



5.



6.



7.



Mild

[Type here]

Add all the coins together, trying counting all the largest coins first, such as all the 5p, then the 2p, then finally add the 1p coins. You can write the answers out on this sheet in the answer boxes or you can write the answers into your jotter.

1.



2.



3.



4.



5.



6.



7.



8.



Spicy

[Type here]

Add all the coins together, trying counting all the largest coins first, such as all the 10p, then the 5p, then the 2p, then finally add the 1p coins. You can write the answers out on this sheet in the answer boxes or you can write the answers into your jotter.

1.



2.



3.



4.



5.



6.



7.



8.



Hot

[Type here]



Add the following labels to your map:

England	Wales	North Sea	Atlantic Ocean
Scotland	Northern Ireland	English Channel	

Map of Scottish Cities Labelling

Write each city in the correct box.



Glasgow	Edinburgh	Inverness	Aberdeen
Dundee	Perth	Stirling	

[Type here]



My Food Journal

	Monday	Tuesday	Wednesday	Thursday	Friday	Saturday	Sunday
Breakfast							
Lunch							
Dinner							
Snacks							
Drinks							

